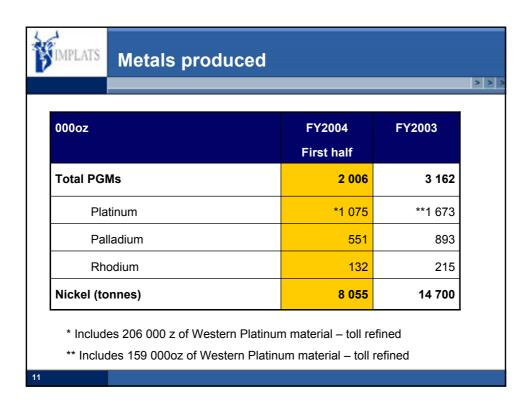


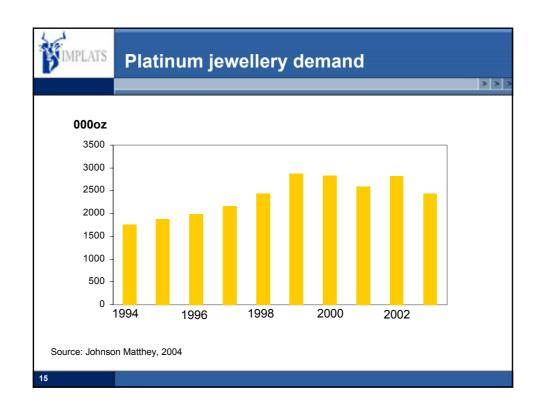
000oz	FY2004 First half	FY2003
Headline production	869	1 514
Mine-to-market	613	1 150
Metal purchased	145	192
Metal returned	111	172
Lonplats	206	159
Total	1 075	1 673

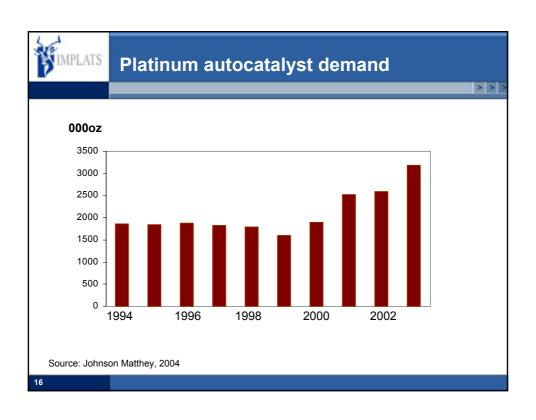






			>
000 oz	2004*	2003	2002
Demand			
Automobile	2 615	2 730	2 615
Jewellery	2 120	2 525	2 845
Industrial/investment	1 680	1 610	1 670
Total demand	6 415	6 865	7 130
Total supply	6 775	6 560	6 615
Net deficit	360	(305)	(515)



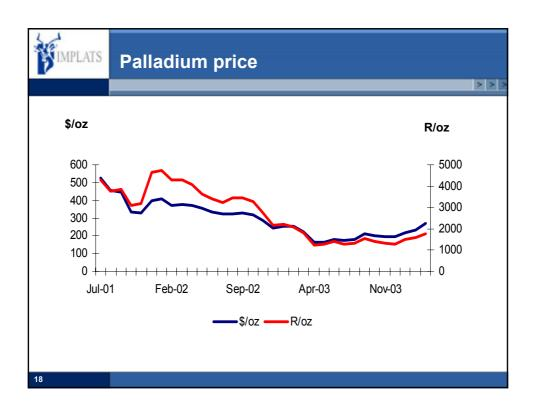


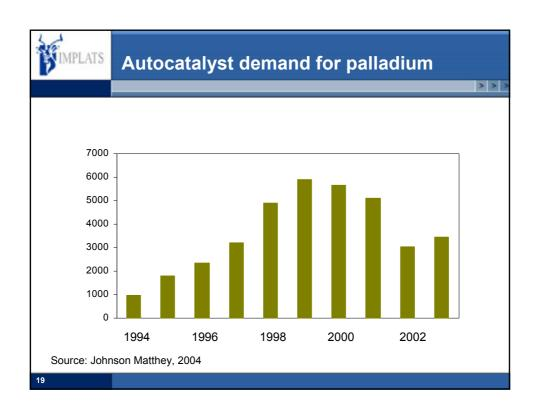


# Overview – platinum market



- Price at a 24-year high in US dollars in early 2004
- High and volatile prices impact on jewellery market
- Tighter emission legislation and further growth in diesel vehicle sales have supported demand
- Growth in RoW vehicle sales becoming a factor
- Heightened profile for fuel cell activity






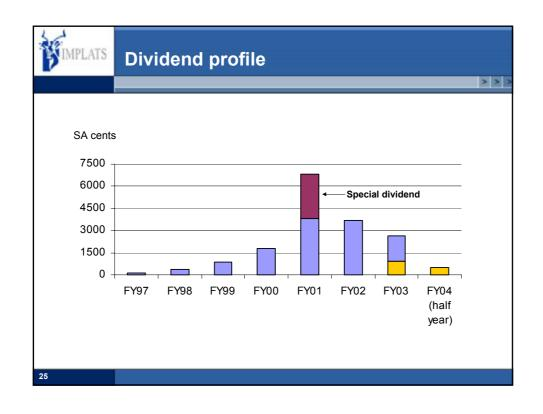
000 oz	2004*	2003	2002
Demand			
Automobile	4 610	4 360	4 530
Electronics	755	800	980
Other	1 475	1 410	1 385
Total demand	6 840	6 570	6 895
Total supply	6 970	7 160	7 145
Net deficit	135	590	250

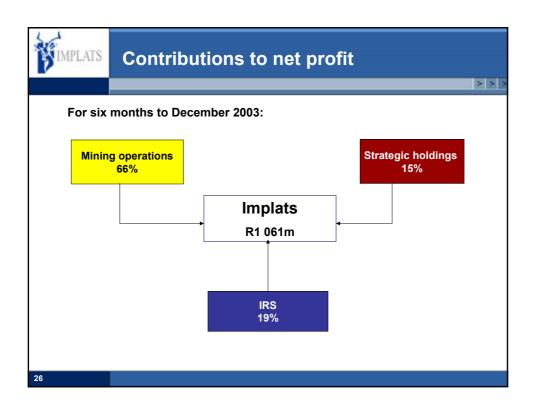


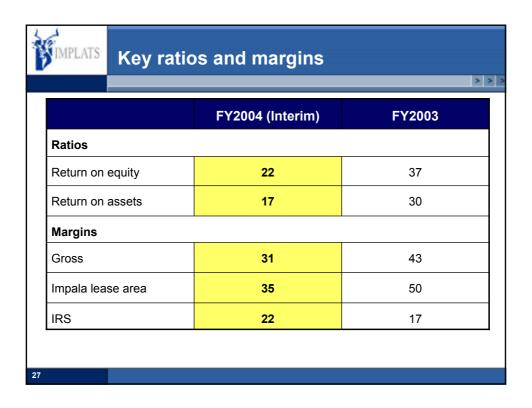




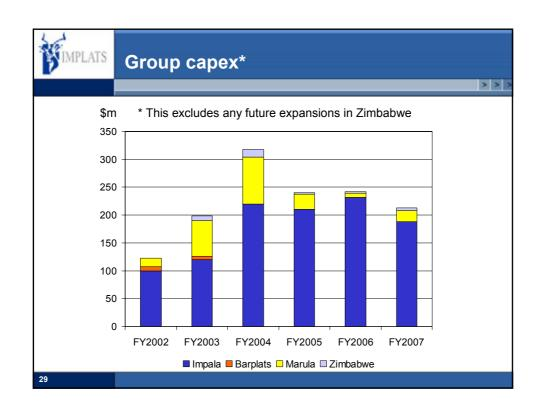


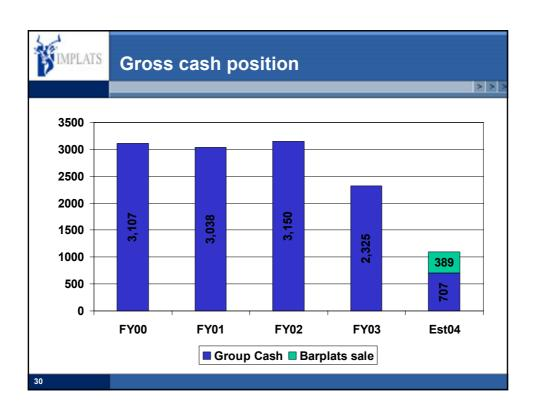







Contribution to net profit				
R million	FY2004 (Interim)	%	FY2003	%
Impala Platinun	n 643	61	2 563	75
IRS	200	19	151	4
Barplats	(9)	(1)	(35)	(1)
Lonplats	150	14	646	19
Mimosa	75	7	11	-
Zimplats	(12)*	(1)	46	1
Aquarius	14	1	33	1
Implats	1 061	100	3 415	100

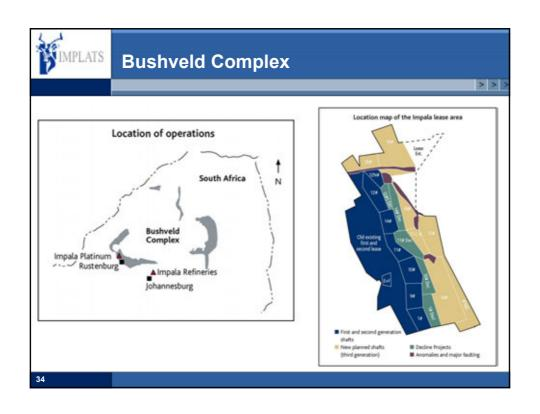


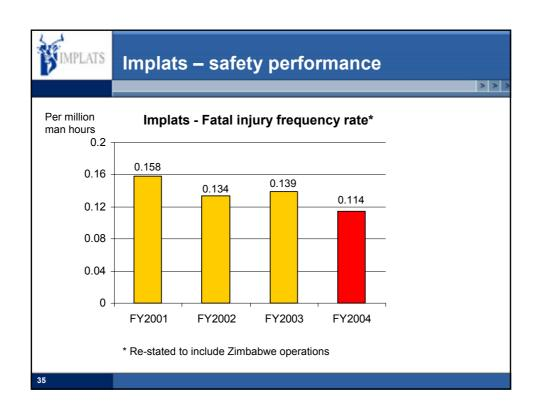


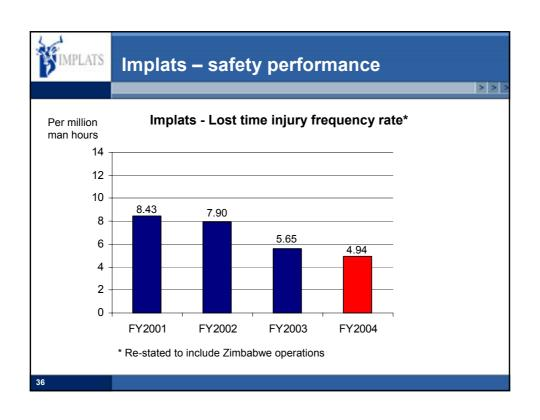




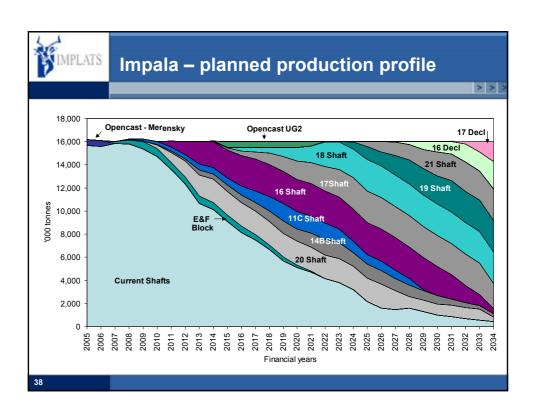


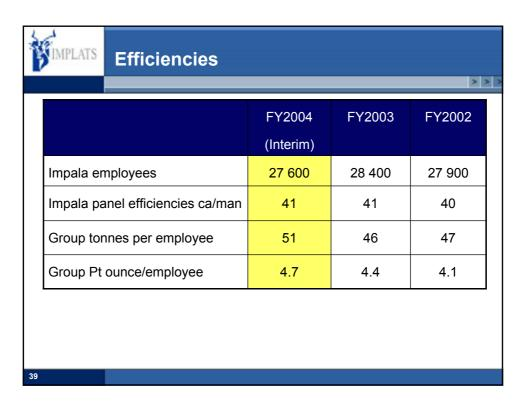






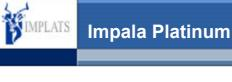










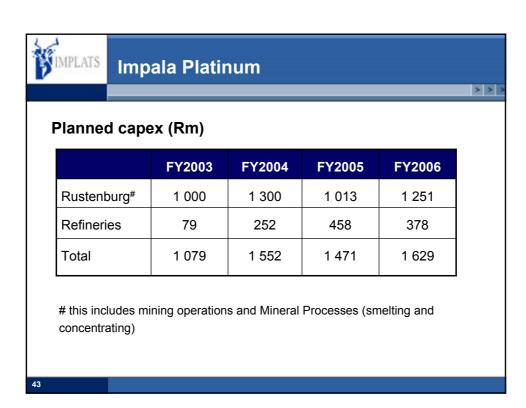


#### **Mineral Processes**

- Concentrator capacity of 1.1M oz of platinum
- Smelter capacity of 2M oz

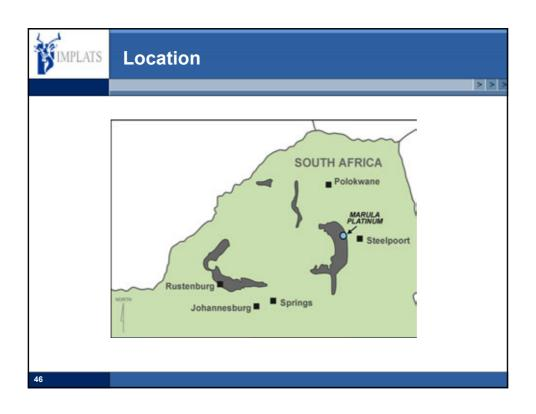
### Refineries

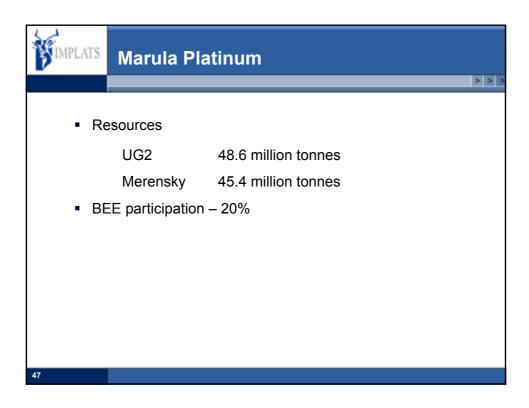
 Current capacity of 1.65M oz – expansion to 2M oz of platinum underway



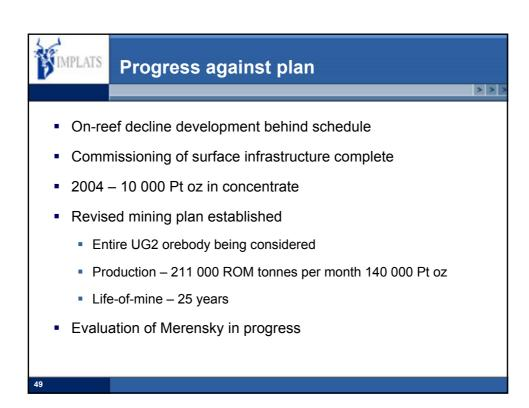


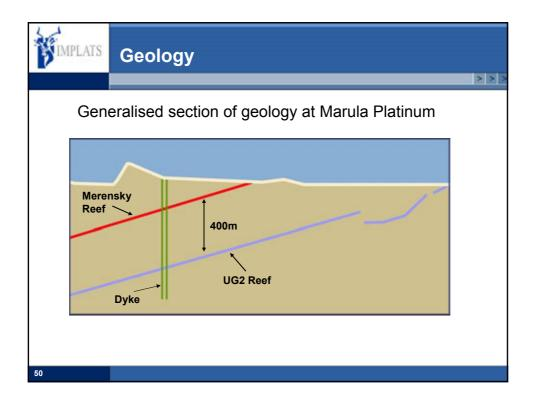












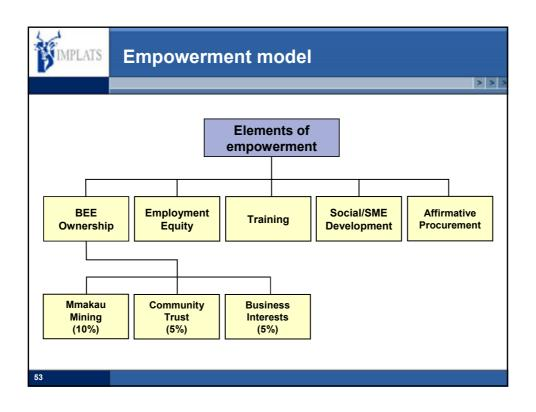


## Mineral processing




- Plant commissioned on time and within budget
- Overall metallurgical recovery set at 82% of ROM grades
- DMS plant being bypassed at present
- Final concentrate transported to Mineral Processes

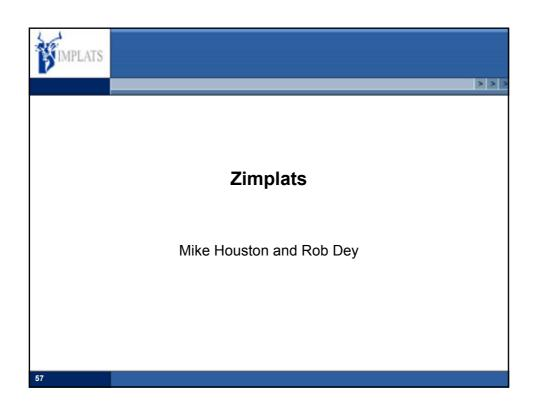







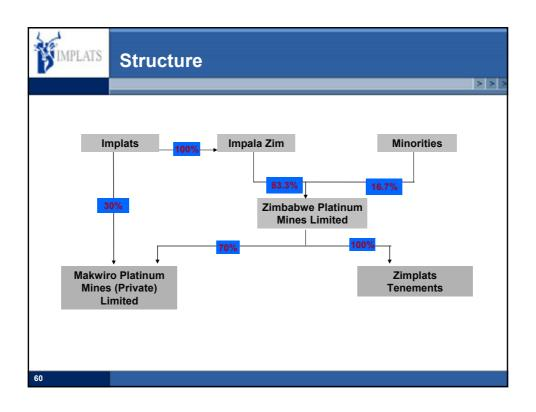








Makwiro	30%	R247 million	2001
Zimplats	15%	R66 million (Delta)	2001
	21%	R205 million (Delta)	August 2002
	15%	R142 million (Absa)	July 2003
	31%	R647 million (minorities)	Sept 2003
Total	83.3%	R1 060 million	
Grand total*		R1 307 million	





## **Zimplats**



- Zimplats comprises:
  - the Ngezi opencast operation
  - Selous Metallurgical Complex
  - Hartley Platinum Mine (formerly owned by BHP)
- Current production of 83 000oz Pt pa
- Underground trial mining taking place
- Significant expansion opportunities

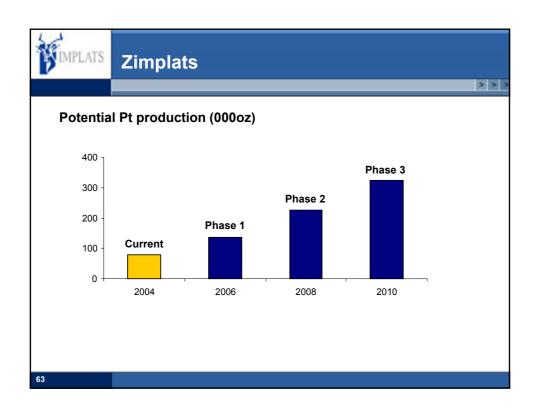
6




## Expansion Phase 1



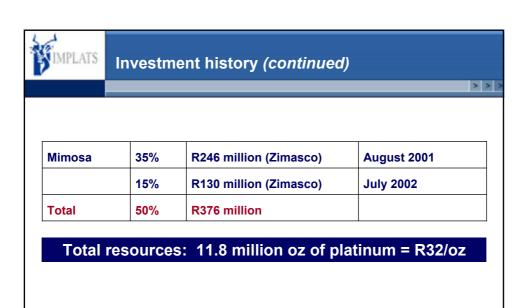
- Bankable feasibility study complete
- Aimed at exploiting Ngezi Ore Reserves by underground mining methods
- Alternative and optimal financing structures under review
- Interim funding for infrastructure approved
- Clarification on draft minerals bill required











67



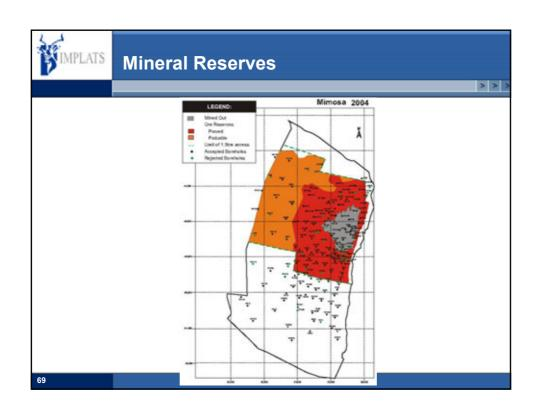
### **Mimosa Platinum**



- Implats has a stake of 50%
- Current production of 65 000oz of Pt
- One of most efficient, lowest cost producers in the world







Mineral Resources — based on a 1.8m cut						
Orebody	Category	Tonnes (M)	Grade (g/t)	PGM element	Ounces (M	
South Hill	Measured	32.41	4.07	4E	4.24	
	Indicated	31.65	3.81	4E	3.87	
	Inferred	18.17	3.95	4E	2.31	
	Inferred (oxides)	7.19	3.81	4E	0.88	
Total		89.42	3.93	4E	11.30	
North Hill	Inferred	40.00	2.96	2E	3.81	
Total		40.00	2.96	2E	3.81	

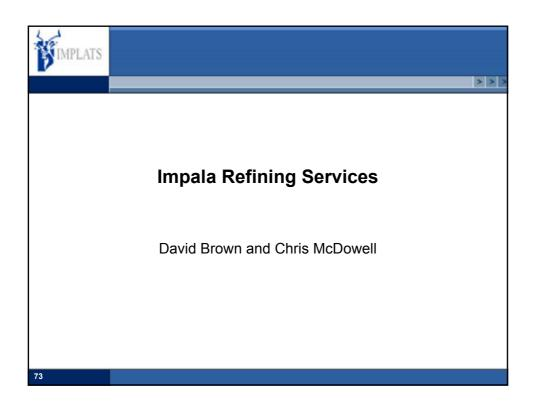




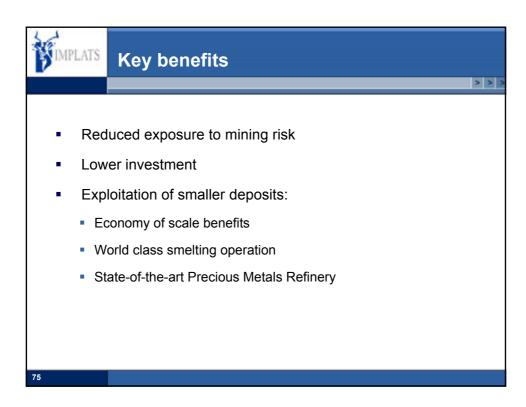
## **Expansion opportunities**

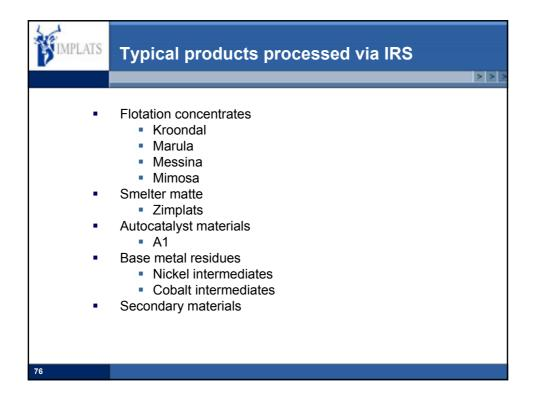


- Modifications to current concentrator to increase throughput by up to 15 000 Pt oz (FY2006)
- Evaluation drilling underway south of current workings
- Feasibilty study to potentially double production will begin post-drilling

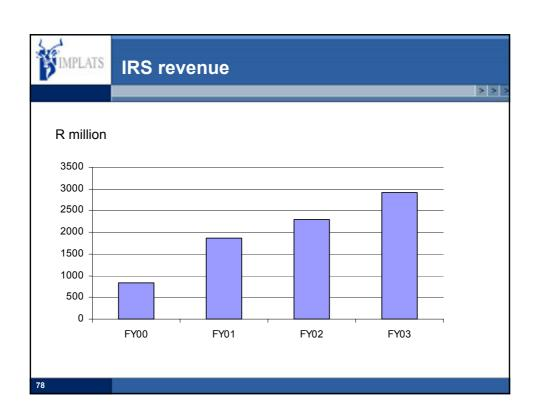


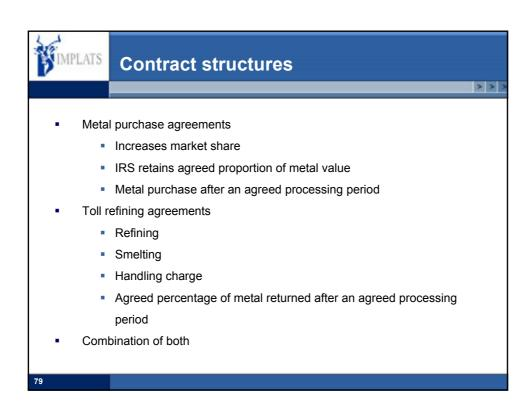


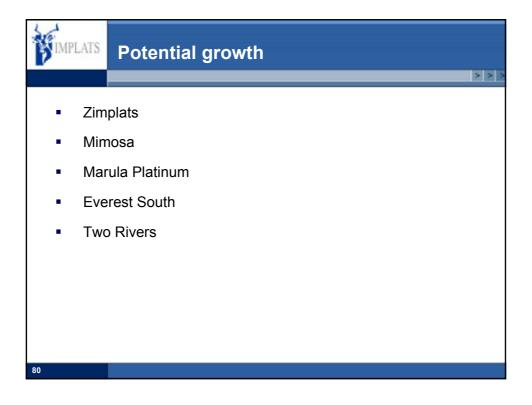









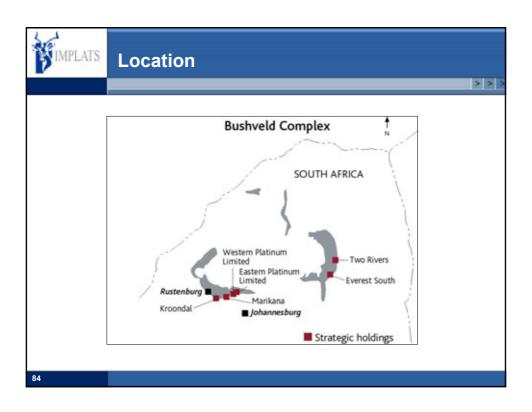














## Lonplats



- September 2003 announced that Implats had entered into negotiations on sale of 27.15 stake in Lonplats
- May 2004 progress report
  - Two tranches
    - 9% to HDSA investors for US\$240.1 m (R1.68 billion)
    - 18.1% to Lonmin for US\$554.1 m (R3.9 billion)
  - Implats and Lonmin to provide vendor financing package of US\$122 m (R840 m)

8



## Lonplats (2)



- DME support for transaction
  - Minister says transaction in line with requirements of new mining law
  - Compliance will be evaluated when conversion is applied for
  - DME has acknowledged that both parties will be allocated credits proportional to the percentages and ounces that have been sold to BEE parties.
- Effectively credits in Impala's hands of 8 to 9%
- No financial impact in FY04

86



# **Benefits for Implats shareholders**



- Net purchase price of US\$794m premium of 8% to market value at the time the announcement was made
- Credits applied to Impala
  - achieved at a discount of 1%
- Cash to flow back to shareholders
- Further simplification of structure

87

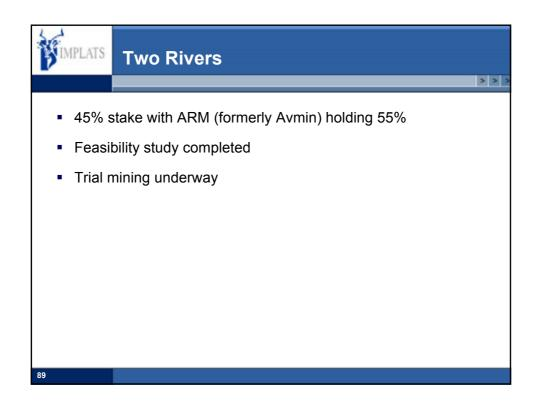


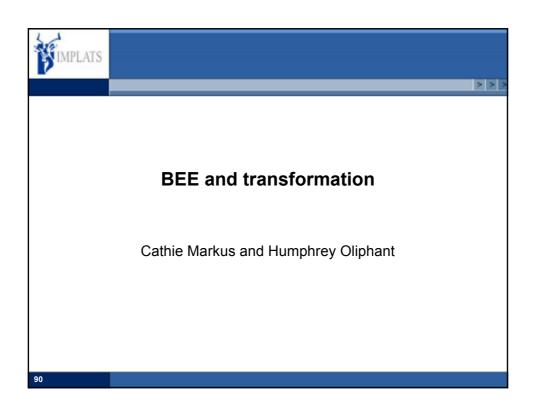
# **Aquarius Platinum**



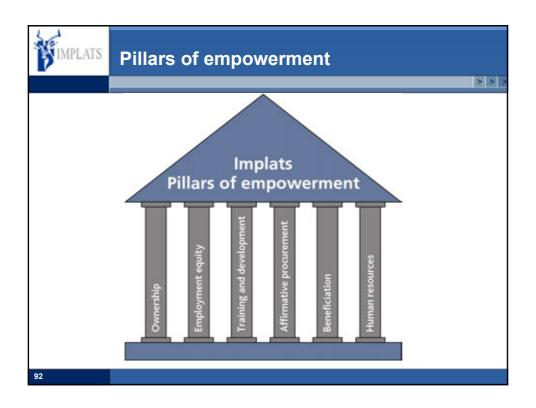
- 9% in Aquarius Platinum Ltd and 25% in Aquarius Platinum (South Africa)
- Joint venture partner in Mimosa Platinum in Zimbabwe
- Aquarius operations/projects include:
  - Kroondal
  - Marikana
  - Everest South
- Total platinum production of 134 000 ounces in FY2004
- BEE deal entered into in AQP(SA)

88

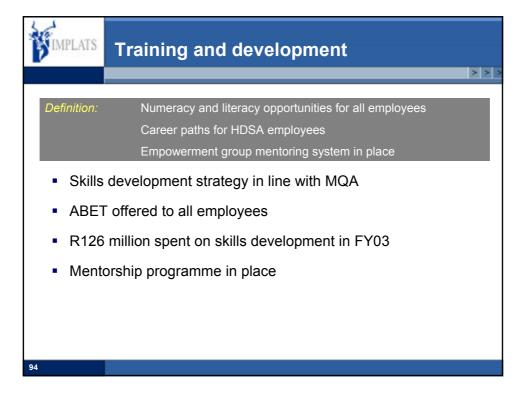




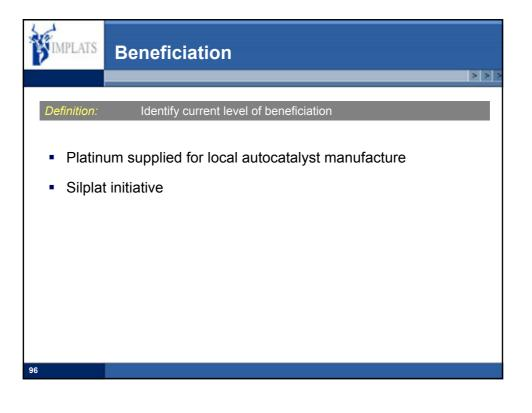
















# Silplat

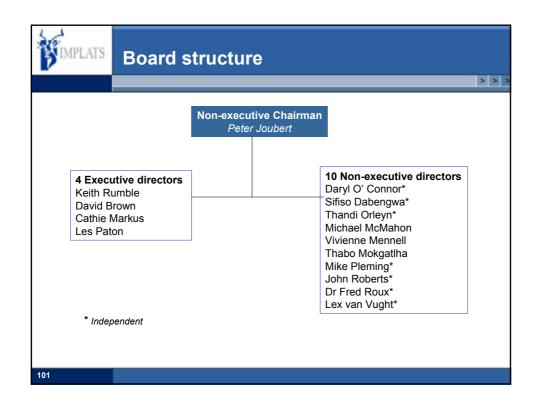


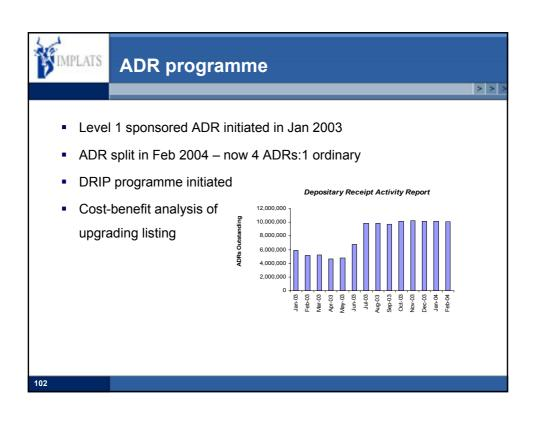
- Venture partners Silmar of Italy, SA Link, Micofin and BAE-SAAB
- Implats' contribution
  - Direct equity stake of 17.5% for R14m
  - Platinum loan of 1 000kg over five years (equivalent to R17m)
    - Commercial lease rate paid on outstanding portion of loan
- Highly competitive venture aimed at export market
  - To generate about R650m in annual sales


0.5

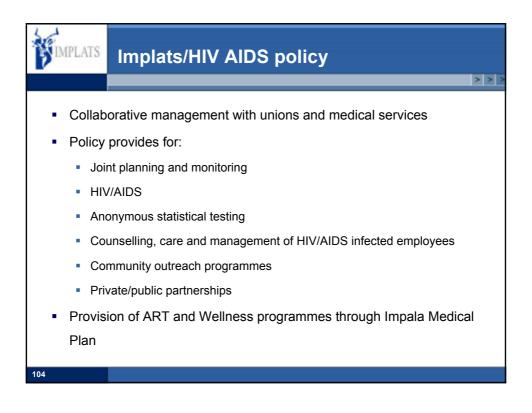


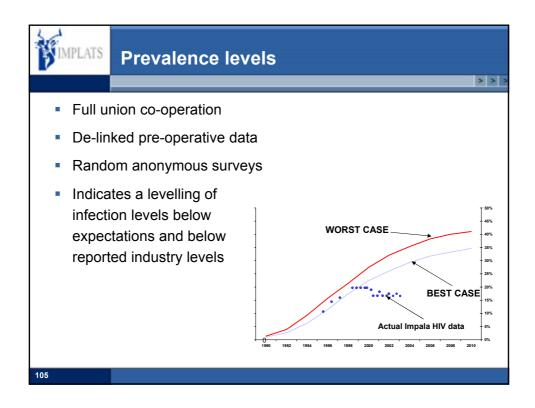


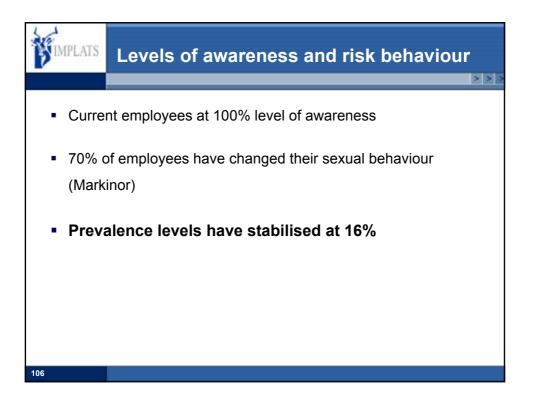


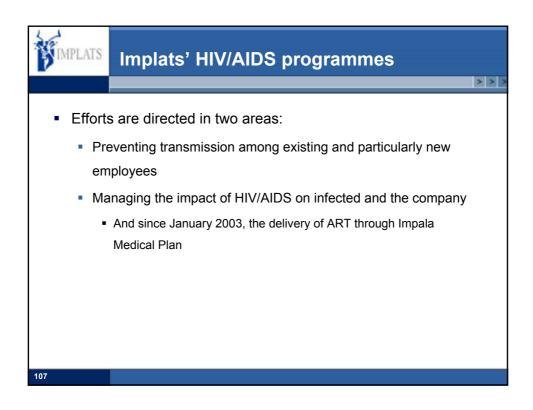


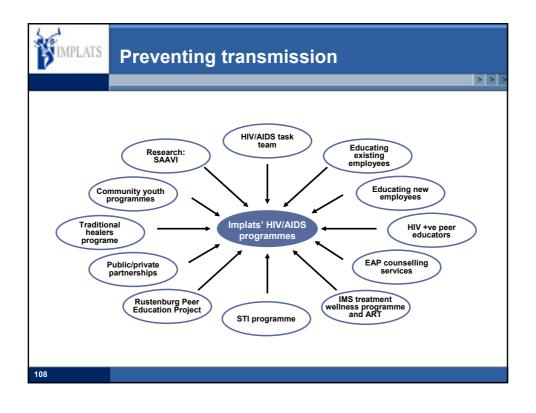


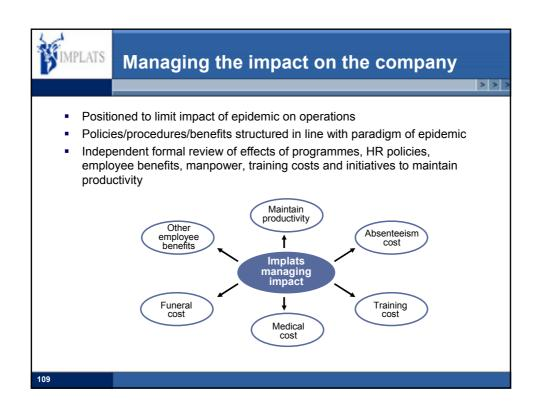












	1999/2000	2000/01	2000/02	2002/03	Year-to-date 10/12
Known AIDS deaths	98	139	98	84	71
AIDS incapacitations	133	124	404	445	398
HIV +ive resignations	384	297	216	198	194

