

#### Implats ...



- strives to
  - be the best platinum producing company and
  - deliver superior returns to its shareholders
- produced 1.846 Moz of platinum in FY2006 (equivalent to around 25% of global supplies) and 1.018 Moz in H1 FY2007
- generated sales revenue of R17.5 billion in FY2006 (equivalent to \$2.7 billion) and R14.9 billion in H1 FY2007











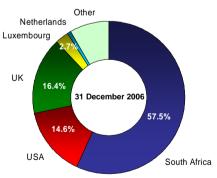




#### **Key statistics**

- Operations are located on two prime **PGM** deposits
  - the Bushveld Complex in South (Impala Platinum, Marula **Platinum and Two Rivers** Platinum)
  - · the Great Dyke in Zimbabwe (Zimplats and Mimosa)
- Impala Refining Services toll-refining and third party processing
- Strategic interest in Aquarius Platinum





Source: Thomson Financial Corporate Advisory Services






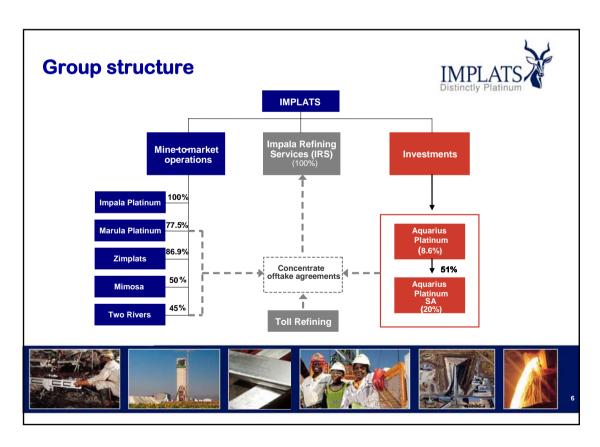








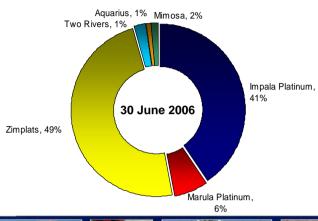




# Platinum reserves and resources (attributable)



• 182.9 Moz attributable reserves and resources









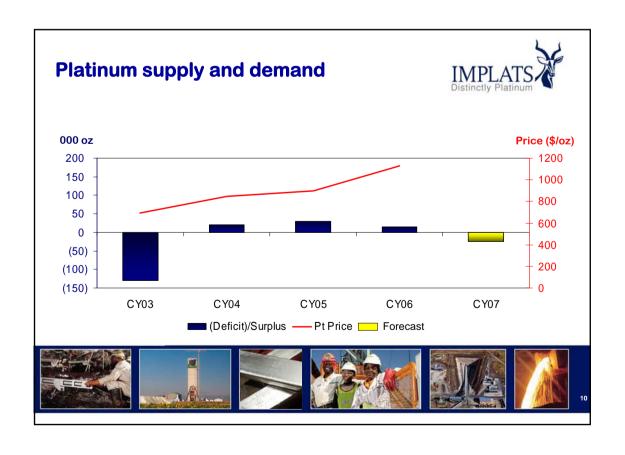








### The platinum story Diesel autocatalyst growth continues to drive demand Platinum demand · Increasing diesel share of European light duty vehicles Industrial 24% · Growing demand for particulate filters FY2006 Automotive • Stricter emission legislation encompassing heavy duty vehicles Industrial demand remains robust Price sensitive jewellery sector declined - but necessary to balance overall market

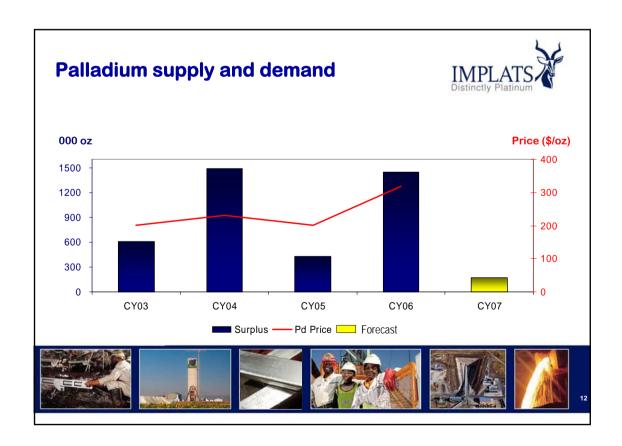


# The palladium story



- · Autocatalyst demand grew further
  - Tighter emission legislation in countries outside North America, Europe and Japan
  - · Growth in vehicle sales
- · Jewellery demand fell
  - Inventory draw-down
  - Increased recycling



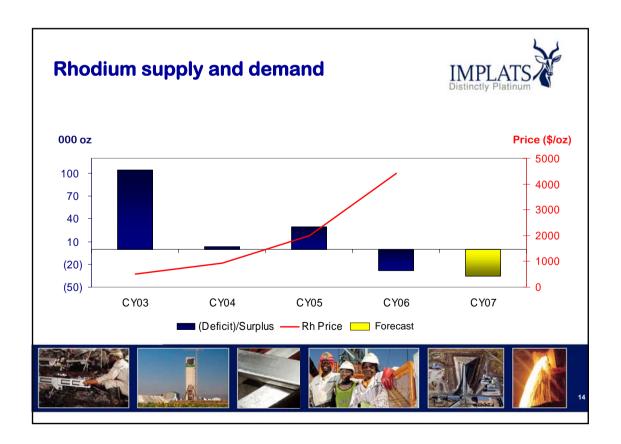


# The rhodium story

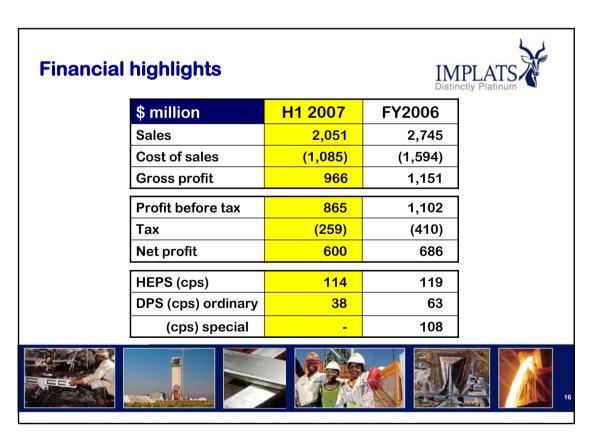


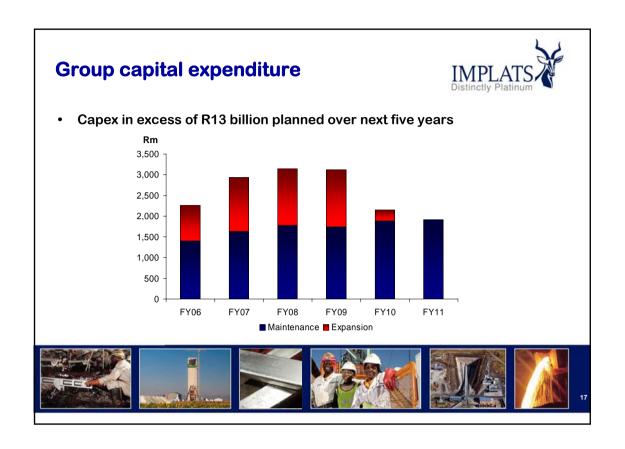
- Market continued in deficit in 2006
  - implementation of stricter NOx standards in gasoline engines; and
  - growth in the glass industry



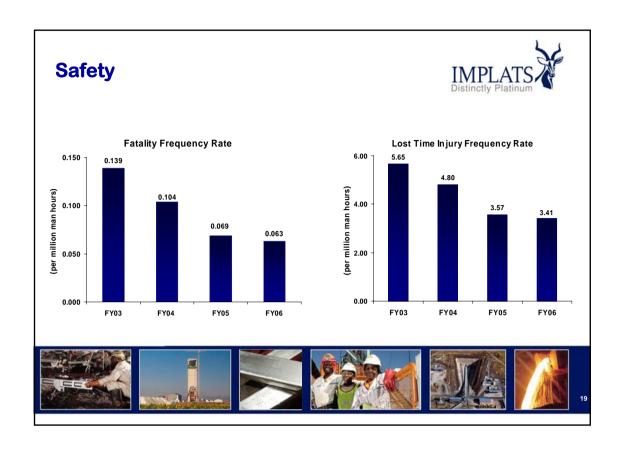


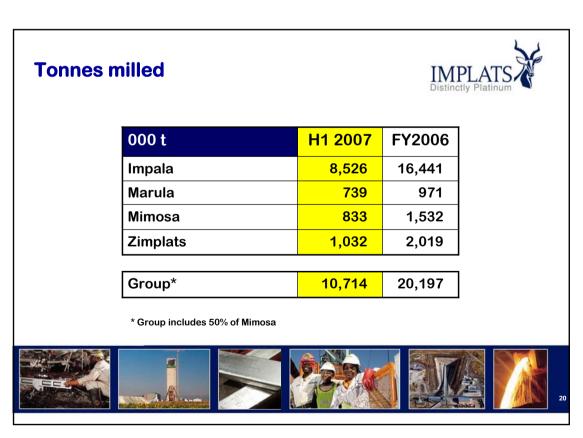












# **Refined platinum production**



000 oz	H1 2007	FY2006
Impala	545	1,125
Marula	29	37
Mimosa	37	66
Zimplats	46	89
Other IRS	361	529

Group	1,018	1,846
-------	-------	-------













21

# **Cost per platinum ounce**



R/oz		H1 2007	FY 2006
Impala*	(Refined)	5,369	4,604
Marula*	(In concentrate)	8,235	9,443
Zimplats	(In matte)	7,050	6,458
Mimosa	(In concentrate)	4,919	5,133
Group*	(Refined)	5,647	4,912

<sup>\*</sup> Excluding share based payments



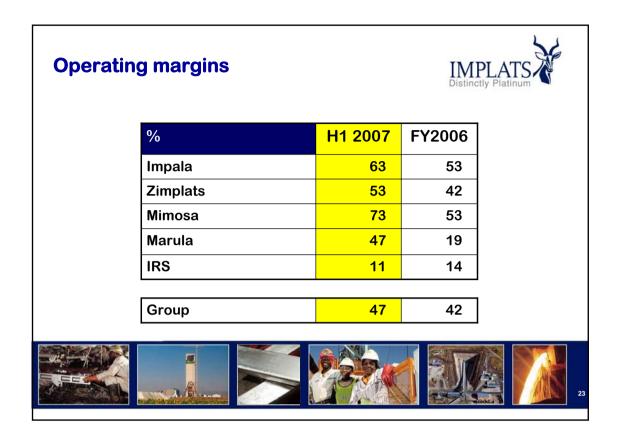















#### Impala Platinum (100%) - the engine



- · Largest single platinum producing entity in the world
  - Produced 1.125 Moz platinum in FY2006 (545,000 oz in H1FY2007)
  - 28,000 employees
- Life-of-mine of 30 years at 1.1 to 1.2 Moz platinum
- Mining
  - · 13 shafts with 5 declines
  - · 2 new shafts under construction
- Mineral Processes
  - · Concentrating and smelting operation
- Base metal and precious metal refineries













25

#### **Marula Platinum (77.5%)**



- Produced 40,000 oz platinum in concentrate in FY2006 (33,200 oz in H1 FY2007)
- Life-of-mine of 17 years on UG2
- Ramp up to full production on UG2 of 130,000 ounces of platinum per annum in concentrate scheduled for end 2010
- Merensky will provide additional expansion potential
- · Currently converting operations to conventional stoping
- 22.5% BEE equity partners













#### **Two Rivers Platinum (45%)** Produced 31,000 oz platinum in Production ramp up concentrate in H1 FY2007 000 oz 160 • Life-of-mine of 20 years Plant commissioned 120 Ramp up to full production of 80 120,000 ounces of platinum per annum in concentrate scheduled for end 2007 FY07 FY08 Merensky will provide additional expansion potential



#### **Zimplats (86.9%)**



- Largest known platinum resource outside of South Africa
- Operating since 2001
- Phase 1 expansion to 160,000 ounces of platinum with capex of US\$258 million commenced
- Secured resource for long-term expansion to 1 million platinum ounces per annum for 50 years
- Produced 90,300 oz platinum in matte in FY2006 (46,100 oz in H1 FY2007)













29

#### **Mimosa (50%)**



- Platinum production of 72,200 ounces in concentrate in FY2006 (38,400 oz in H1 FY2007)
- Expansion project to 85,000 ounces of platinum per annum complete on time and under budget
- Expansion to 100,000 ounces of platinum commenced
- North Hill block to double production









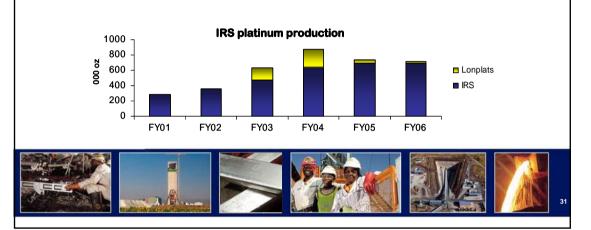




# **Impala Refining Services**



- Undertakes processing of third party material
  toll-refining activities and concentrate purchases
- One of the world's largest refiners of spent autocatalysts
- Headline production of 721,000 oz of platinum in FY2006





#### **Corporate issues**



- RBN royalty transaction replaced IRS transaction
- Applications for conversion of mineral rights remain work in progress
- Afplats
  - · Scheme of arrangement launched
  - Court meeting and EGM scheduled for 18th April 2007
  - Completion by end June 2007













33

#### **Empowerment transaction**



- · Reinforces strategic relationship with the RBN
  - · RBN have become Implats' major shareholder
- · IRS transaction has lapsed
- Impala to pay all royalties due and payable to RBN from 1 July 2007 onwards) – R12.5 billion
- The RBN group subscribed for 75.1 million Implats shares

#### **NET EFFECT**

- Impala have discharged its obligation to pay royalties to RBN
- RBN hold 13.4% of Implats













#### **Compliance with Mining Charter**



#### **Effective holdings in Impala Platinum**

RBN holding (existing)	2.1%
RBN group holding (from royalty transaction)	20.0%
Incwala transaction	7.1%
ESOP	4.4%
Total empowerment shareholding	33.6%

Implats is on target to meet other Charter requirements













35

#### **Employee Share Ownership Scheme**



- Implats makes capital contribution to ESOP trust
  - R1.8 billion to purchase 2.05 million (3%) Implats shares equivalent to 25% of total transaction
- 28,304 eligible employees (Patterson A,B and C grades) including 26,962 HDSA employees
- Eligible employees benefit from capital appreciation over 10 years, but with full voting rights from day one
- Net proceeds (after capital contribution repayment to Implats and tax) to be paid equally to all eligible employees






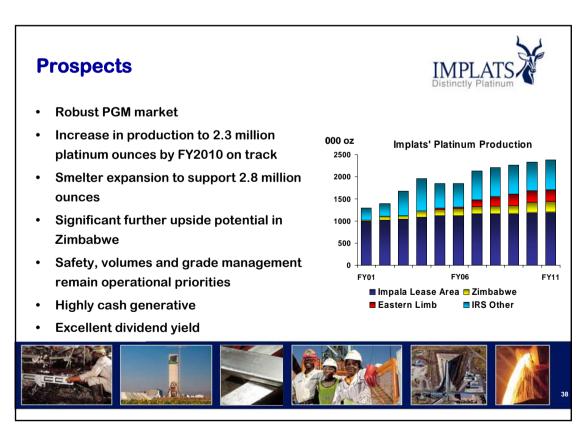












# **Investing in Implats**



Johannesburg (JSE): IMP

London (LSE): IPLA

**United States** 

(Level 1 ADR): IMPUY











